

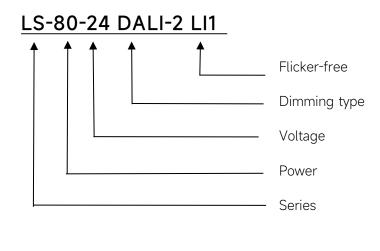
# **80W constant Voltage-LS Series**



### Description

LS-80-24 DALI-2 LI1 is a 80W constant voltage LED driver that operates from 198-264Vac input with 24V output voltage. With it's compact dimensions from 227 x 38 x 30 mm. It is easy to integrate in LED strips products. To ensure trouble-free operation, protection is provided against output short circuit and over Load.

### Model code





# Specification

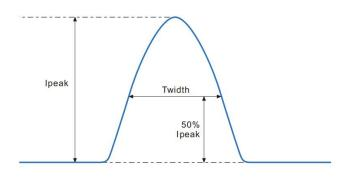
	Constant Voltage	24VDC
	Current Range	0-3.33A
	Voltage Accuracy	±5%
Output	Output HF voltage ripple(≥1KHz)	±1%
Output	Output LF voltage ripple(≤120Hz)	±1%
	SVM	≤0.4
	Pst	ৰ
	Efficiency(Typ.)	≥89%@Full load,230V
	EOFI	15%
	Rated input voltage	220-240V
	Range of input voltage	198-264VAC
	Maximum voltage	300VAC@1 h maximum, unit might not operate in this abnormal condition
	Range input voltage(VDC)	176-280VDC
	Frequency(Hz)	0/50/60 Hz
	Displacement factor	≥0.9
Input	Power Factor	≥0.95 @full load, 230Vac
	Input Current max	0.52A Max @full load, 198Vac
	Start-up time	< 0.8S
	Switch over time(AC/DC mode)	< 0.5S
	Standby Power	≤0.5W, @DIM TO OFF, 230Vac
	Network Standby Power	≪0.5W, @DIM TO OFF, 230Vac
	THD (Typ.)	<10% @230Vac,Full load
	Dimming	YES
	Dimming mode	DALI-2 (IEC 62386-101,102,207,251,252,253)
Dimming	Dimming mode	&Push Dimming (Corridor Function)
	Dimming depth	1%
	Dimming current range	1-100%
	Over Load Protection	105-150%
Protection	Over Load Protection	YES/Auto Resume
Protection	Short circuit Protection	YES/Auto Resume
	Over Temperature Protection	YES/Auto Resume
1 111.	Surge capability (L-N)	1KV
capability	Surge capability (L/N-Ground)	NA
Environment	Operating Temperature	-20°C~+45°C
	Humidity	20%-90%RH
	Тс	85℃
	Storage Temperature	-30°C~+85℃
	Life time	> 50000h@Tc=85°C,full load



	Ripple & Noise	≤25dB(A)@20cm		
Surface	Dimension	227X38X30(LXWXH)mm		
	material	PC		
Standards	Safety	IEC61347- 1, IEC61347-2- 13;EN61347- 1, EN61347-2- 13;EN61347- 1, EN61347-2- 13, EN62384;GB19510. 1, GB19510. 14;AS/NZS 61347- 1, AS/NZS 61347-2- 13		
	EMC	EN55015, EN61000-3-2, EN61000-3-3, EN61547;GB/T17743;GB17625. 1;EN 62493		
	Energy Efficiency	Erp2.0 EU 2019/2020		
	RoHS	RoHS (2011/65/EU) (EU)2015/863		
DALI performance	EN 62386-101 (DALI-2) EN 62386-102 (DALI-2) EN 62386-207 (DALI-2,including part251,252,253)			
Note	<ul> <li>1.All parameters NOT specially mentioned are measured at 240VAC input , full load and 25°C of ambient temperature.</li> <li>2.Ripple &amp; Noise are measured at 20MHz of bandwidth by using a 300mm twisted pair-wire terminated with a 0.1uF &amp; 47 uF parallel capacitor.</li> <li>3.Switch and dimmer are not recommended to connect between this product output and luminaries.</li> <li>4.The DC input for this product is only used for emergency lighting and applies to functional and safety requirements, EMC is not considered.</li> </ul>			

## Inrush Current

I <sup>peak</sup>	Twidth	B10	B16	B20	C10	C16	C20
31A	<b>252µ</b> s	10pcs	16pcs	20pcs	15pcs	24pcs	30pcs



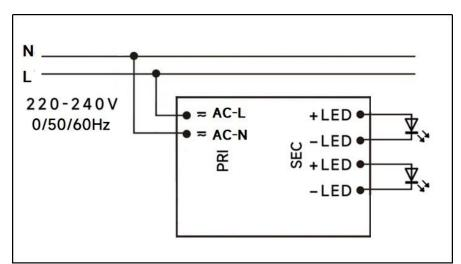
#### Remarks:

1. The number of drives mounted under different MCBs in the table is the maximum value. Please do not exceed this number during installation.

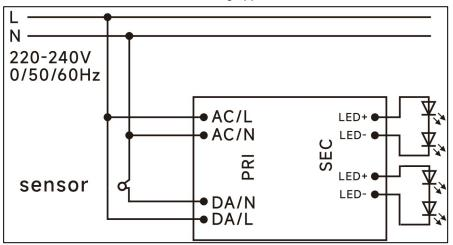
2.Different brands and models of miniature circuit breakers, the number of drives mounted will be slightly different.



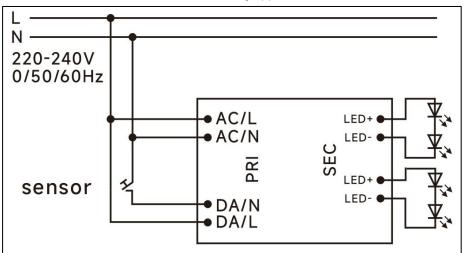
### Wiring diagram



DALI dimming application



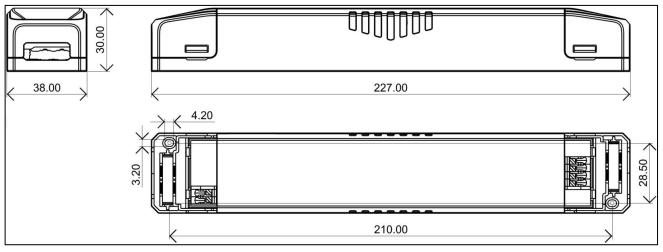
PushDIM dimming application



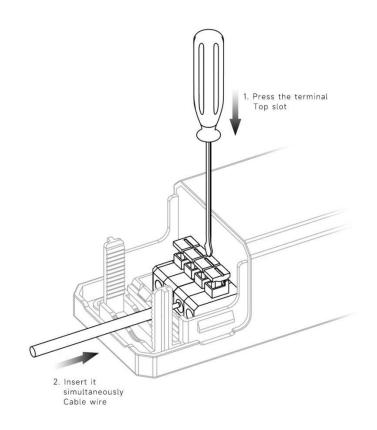
Corridor DIM dimming application



## ♦ 2D diagram



### Terminal





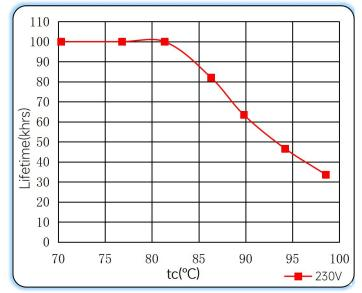
# Wiring & Connections

	Specification item	Value (Unit )
Input	Input wire cross-section	1.01.5 mm <sup>2</sup>
	Input wire gauge.	1618 AWG
	Input wire strip length	79mm
	Output wire cross-section	1.01.5 mm <sup>2</sup>
Output	Output wire gauge.	1618 AWG
	Output wire strip length	79mm

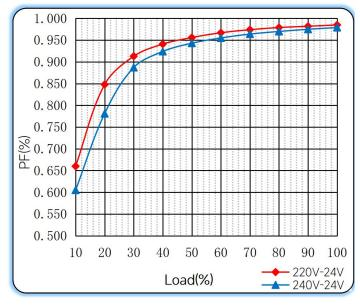


### Curve for LS-80-24 DALI-2 LI1

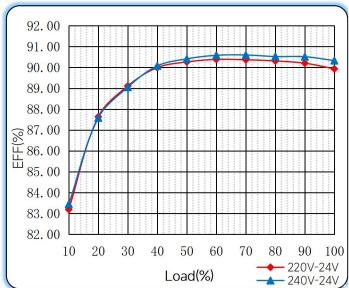
Lifetime vs. Temperature Curve



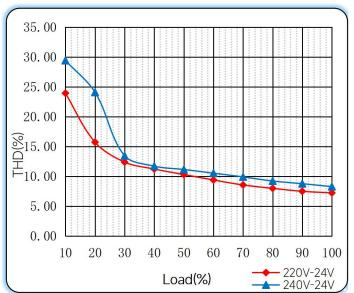
### **Power Factor Characteristics**



### Efficiency vs. Load



### THD vs. Load





### Push dimming operation

Action	Action duration	Function		
Short push	<0.5s	Turn on/off		
Short push	<0 Fo	LED on: Save current brightness level		
twice	<0.5s	LED off: Delete saved level and turn on at 100% brightness		
Short push five	<u> </u>	Quit Corridor reado		
times	<3s	Quit Corridor mode		
Long push	0.5-14s	Dimming up or down		
Long push	15s-2mins	Sync all LEDs to be 100% brightness		
		Enter Corridor mode - LED keep 100% brightness for 2mins.		
Long push	>2mins	Then brightness will turn to be 10% within 32s if no action during 2mins		
		100% brightness.		

### Note:

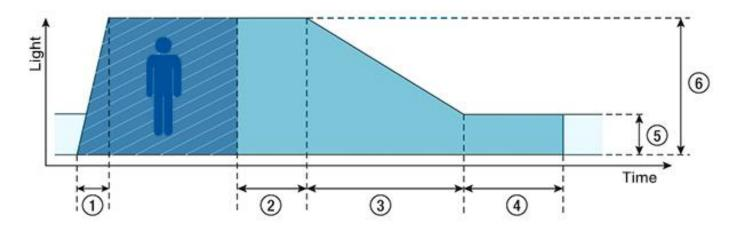
1. The factory default brightness is at 100%.

2.Up to 30 drivers can perform the PUSH dimming at the same time when utilizing one common push button

3. The maximum length of the cable from the push button to the last driver is 200 meters.



### Corridor mode

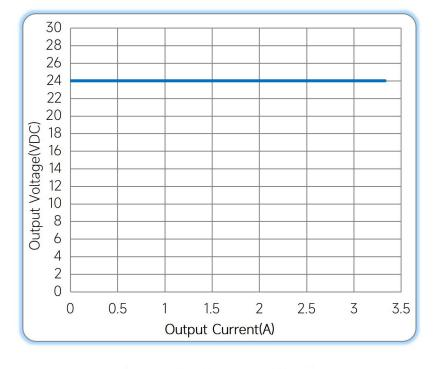


- ①Fade-in time(0.5s): the time that starts as soon as the presence of a person is detected. During the fade-in time the luminous intensity is faded up to the presence value.
- ②Run-on time(120s): the time that starts as soon as the presence of a person is no longer detected. If the presence of a person is detected again during the run-on time the run-on time is restarted from zero. If no presence is detected during the run-on time the fade time is started as soon as the run-on time expires.
- ③Fade time(32s): the time during which the luminous intensity is faded from the presence value to the absence value.
- **④Switch-off delay (Never Off):** the time during which the absence value is held before the lighting is switched off. Depending on the profile selected the switch-off delay may have different values or may not be defined.
- **SAbsence value(default: 10 %):** the luminous intensity when there is no person present.
- **OPresence value (default: 100 %):** the luminous intensity when persons are present.



## LS-80-24 DALI-2 LI1

## Operating window



#### Operating window 100%

### • Revision Updates

ITEM	BEFORE	AFTER	VERSION	DATE
Initial			А	2023/07/12
update			В	2024/06/19

Remark: The final interpretation of the contents of the specification belongs to Eaglerise Electric & Electronic (China) Co., Ltd.

Tel: +86-0757-86256822, +86-0757-86256831 E-mail: sales@eaglerise.com Website : <u>https://lighting.eaglerise.com</u>





EAGLERISE

Manual