

## 80W Constant Voltage-LS Series



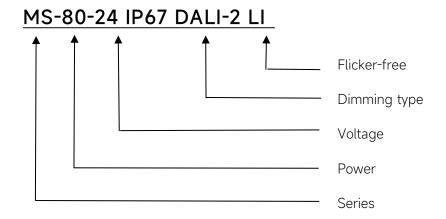


## **Description**

MS-80-24 IP67 DALI-2 LI is a 80W constant voltage LED driver that operates from 198-264Vac input with 24V output voltage. With it's compact dimensions from 207 x 50 x 30.5 mm. It is easy to integrate in LED strips products. To ensure trouble-free operation, protection is provided against output short circuit and over Load.

### Model code





lighting.eaglerise.com

**Features** 

1 / 10 Stock code: 002922



# **◆** Specification

	Constant Voltage	24VDC		
	Current Range	0-3.33A		
	Voltage Accuracy	±5%		
•	Output HF Voltage ripple(≥1KHz)	±1%		
Output	Output LF Voltage ripple(≤120Hz)	±1%		
	SVM	≤0.4		
	Pst	<b>\$</b> 1		
	Efficiency(Typ.)	>88% @Full load,230VAC		
	EOFI	15%		
	Rated input voltage	220-240V		
	Range of input voltage	198-264VAC		
	Maximum voltage	300VAC@1 h maximum,unit might not operate in this abnormal condition		
	Range input voltage(VDC)	176-280VDC		
	Frequency(Hz)	0/50/60 Hz		
Input	Displacement factor	≥0.9		
·	Power Factor	0.95		
	Input Current max	0.62A Max		
	Start-up time	< 0.5S		
	No Load Power	<0.5W		
	THD (Typ.)	<15%		
	Dimming	YES		
		DALI-2 (IEC 62386-101,102,207,251,252,253)		
	Dimming mode	&Push Dimming (Corridor Function)		
Dimming	Dimming depth	1%		
Input  Dimming  Protection  capability  Environment	Dimming current range	1-100%		
	dimming frequency	3KHz-20KHz		
		105-150%		
	Over Load Protection	YES/Auto Resume		
_		>25.2VDC		
Protection	Over Voltage Protection	YES/Auto Resume		
	Short circuit Protection	YES/Auto Resume		
	Over Temperature Protection	YES/Auto Resume		
capability	Surge capability (L-N)	4KV		
	Surge capability (L/N-Ground)	6KV		
	Operating Temperature	-20°C~+60°C		
	Humidity	20%-90%RH		
Environment	Tc	90°C		
	Storage Temperature	-30°C~+85°C		
	Life time	> 50000h@Tc=85°C,230Vac, full load		

Stock code: 002922 2/10



# MS-80-24 IP67 DALI-2 LI

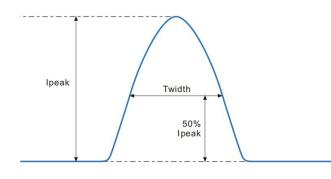
	Noise	≤35dB(A)@30cm		
Surface	Dimension	207X50X30.5(LXWXH)mm		
Surface	material	metal case		
Standards	Safety	IEC61347- 1, IEC61347-2- 13;EN61347- 1,EN61347-2- 13, EN62384;GB19510. 1, GB19510. 14;		
	EMC	EN55015, EN61000-3-2, EN61000-3-3, EN61547;GB/T17743;GB17625. 1		
	Energy Efficiency	Erp2.0 EU 2019/2020		
	RoHS	RoHS (2011/65/EU) (EU)2015/863		
DALI performance	RoHS (2011/65/EU) (EU)2015/863  EN 62386-101 (DALI-2) EN 62386-102 (DALI-2) EN 62386-207 (DALI-2,including part251,252,253), and below are parts implemented in detail. Part251: Bank 1(mandatory):Used to store information about luminaire factory, GTIN, luminaire identification number, production time, input voltage, input power, output voltage & current, CCT, CRI, light distribution type. Part252: Bank 202(mandatory):Used to store active power and active energy of drives. Bank203(optional):Used to store apparent power and apparent energy of drives. Bank204(optional):Used to store active power load side and active energy load side of drivers. Part253: Bank205(mandatory):Control gear diagnostics and maintenance: Control gear operating time, start counter, external supply voltage, external supply voltage frequency, power factor, failure condition counter, external suppl undervoltage, external supply undervoltage counter, external supply overvoltage, external supply overvoltage counter, output power limitation, output power limitation counter, output current percent, temperature, therm shutdown counter. Bank206(mandatory): Light source diagnostics and maintenance: light source start counter, Light source on tim voltage, current, overall failure condition(short circuit counter, open circuit counter), temperature, thermal shutdown counter. Bank207(mandatory): Luminaire maintenance data should be provided by the luminaire manufacturer: rated median useful light source starts.			
Note	<ul><li>2.Ripple &amp; Noise are measured at 20N parallel capacitor.</li><li>3.Switch and dimmer are not recommendation of the product is only not considered.</li><li>5.This LED driver complies with the use</li></ul>	ned are measured at 230VAC input, full load and 25°C of ambient temperature.  IHz of bandwidth by using a 300mm twisted pair-wire terminated with a 0.1uF & 47 uF mended to connect between this product output and luminaries. used for emergency lighting and applies to functional and safety requirements, EMC is see regulations for IP67(and grade below). However if the actual application is possible to driver in ground, long-term using under water, etc.), then additional protective measures driver manufacturer.		

Stock code: 002922 3 / 10 Article information 2024/ 10/15



### Inrush Current

Ipeak	Twidth	B10	B16	B20	C10	C16	C20
30.8A	<b>266μ</b> s	9pcs	15pcs	19pcs	12pcs	20pcs	25pcs



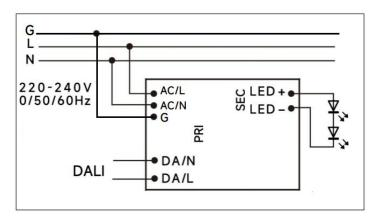
#### Remarks:

- 1. The number of drives mounted under different MCBs in the table is the maximum value. Please do not exceed this number during installation.
- 2.Different brands and models of miniature circuit breakers, the number of drives mounted will be slightly different.

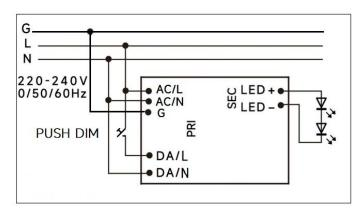
Stock code: 002922 4/10



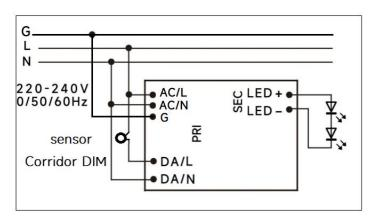
# Wiring diagram



DALI dimming application



PushDIM dimming application



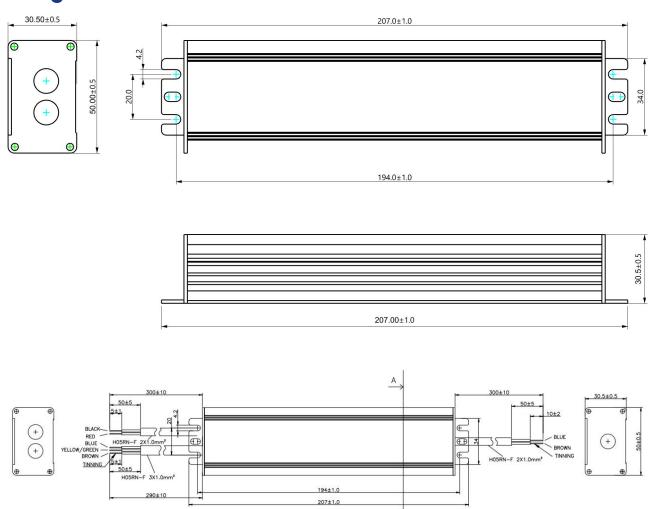
Corridor DIM dimming application

5 / 10 Stock code: 002922 REV: C DZ-YF3-02-09A Article information 2024/ 10/15 lighting.eaglerise.com





# ◆ 2D diagram



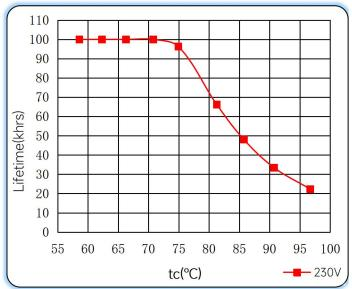
TYPE	Total Length	Outside Color	Inside Wires Color	Wire Model/Diameter	
Input wire	0.3M	Black	Black for DA L Red for DA N	H05RN-F/2x1.0mm <sup>2</sup> (DALI)	
	0.3M	Black	Brown for L Yellow/Green for PE Blue for N	H05RN-F/3x1.0mm <sup>2</sup> (L/N/PE)	
Output wire	0.3M Black Brown for + Blue for -			H05RN-F/2x1.0mm <sup>2</sup>	

Stock code: 002922 6/10

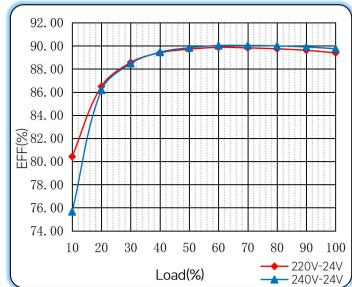


### ◆ Curve for MS-80-24 IP67 DALI-2 LI

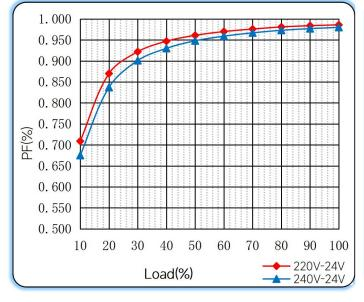
#### Lifetime vs. Temperature Curve



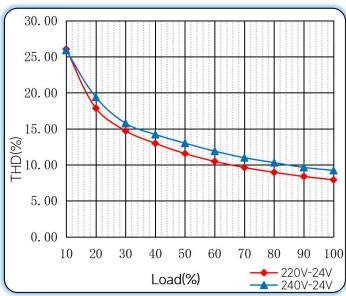
### Efficiency vs. Load



#### **Power Factor Characteristics**



THD vs. Load



Stock code: 002922 7/10



## Push dimming operation

Action	Action duration	Function		
Short push	<0.5s	Turn on/off		
Short push	<0.5s	LED on: Save current brightness level		
twice	<0.55	LED off: Delete saved level and turn on at 100% brightness		
Short push five	<3s	Ouit Consider reads		
times	<35	Quit Corridor mode		
Long push	0.5-14s	Dimming up or down		
Long push	15s-2mins	Sync all LEDs to be 100% brightness		
		Enter Corridor mode - LED keep 100% brightness for 2mins.		
Long push	>2mins	Then brightness will turn to be 10% within 32s if no action during 2mins		
		100% brightness.		

#### Note:

1. The factory default brightness is at 100%.

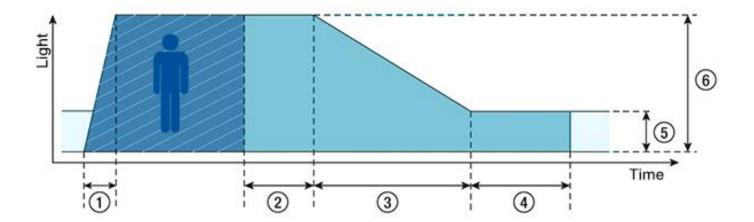
2.Up to 30 drivers can perform the PUSH dimming at the same time when utilizing one common push button

3. The maximum length of the cable from the push button to the last driver is 200 meters.

8 / 10 Stock code: 002922 Article information 2024/ 10/15 REV: C lighting.eaglerise.com DZ-YF3-02-09A



### **Corridor mode**

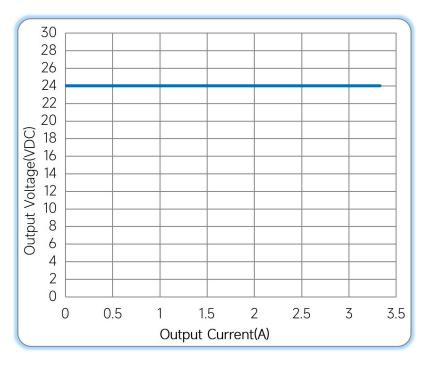


- ①Fade-in time(0.5s): the time that starts as soon as the presence of a person is detected. During the fade-in time the luminous intensity is faded up to the presence value.
- ②Run-on time(120s): the time that starts as soon as the presence of a person is no longer detected. If the presence of a person is detected again during the run-on time the run-on time is restarted from zero. If no presence is detected during the run-on time the fade time is started as soon as the run-on time expires.
- (3) Fade time(32s): the time during which the luminous intensity is faded from the presence value to the absence value.
- **Switch-off delay** (Never Off): the time during which the absence value is held before the lighting is switched off. Depending on the profile selected the switch-off delay may have different values or may not be defined.
- **⑤**Absence value(default: 10 %): the luminous intensity when there is no person present.
- **©Presence value (default: 100 %):** the luminous intensity when persons are present.

9/10 Stock code: 002922 Article information 2024/ 10/15



## **♦ Operating window**



Operating window 100%

## **♦** Revision Updates

ITEM	BEFORE	AFTER	VERSION	DATE
Initial			А	2024/01/10
safety standard		IEC62384	В	2024/04/10
curves			С	2024/10/15

Remark: The final interpretation of the contents of the specification belongs to Eaglerise Electric & Electronic (China) Co., Ltd.

Tel: +86-0757-86256822, +86-0757-86256831

E-mail: sales@eaglerise.com

Website: https://lighting.eaglerise.com





EAGLERISE

Manual

Stock code : 002922 10/10

Article information 2024/ 10/15 REV: C lighting.eaglerise.com DZ-YF3-02-09A