

42W DALI + PUSH Dimming power supply



Features

- For luminaries of protection Class I, II, SELV, Built-in/Independent (With side caps)
- Input Voltage: 220-240VAC、176-280VDC
- Protections: SCP/OLP/OVP/OTP
- Power Factor: > 0.95
- Efficiency: 90%
- Support DALI-2, Push Dimming
- Suitable for emergency lighting acc. to EN 50172
- EOFi=100%
- 22mm height
- DALI maintainace(Part 251,252,253)
- 5 years warranty

Applications

LED panel、LED down light LED spot light

Approve











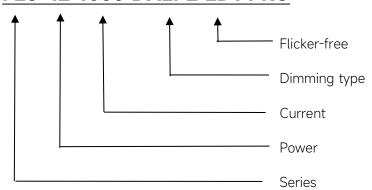


♦ Description

FLS-42-1050 DALI-2 LD1 PRO is a 42W constant current LED driver with 150 to 1050mA output current and a forward voltage range from 2.5 to 49Vdc. The output current is adjustable by DIP Switch. With it's dimensions from 98 x 43 x 22mm. It is easy to integrate in LED Panel and down light products. To ensure trouble-free operation, protection is provided against output short circuit and over Load.

Model code

FLS-42-1050 DALI-2 LD1 PRO



Stock code: 002922



♦ Specification

Output	Constant Current (mA)	150-200	250-700	750	800-900	950-1000	1050			
	Voltage Range(VDC)	2.5-49V	å	2.5-48V	2.5-45V	2.5-42V	2.5-40V			
	Unload voltage Max.(VDC)	60VDC				I				
	Current Accuracy	±7% ±5%								
	Output current ripple(≤120Hz)	±3%								
	SVM	≤0.4@Full Load								
	P_{st}	≤1@Full Load								
	Efficiency(Typ.)	90%@full load,900mA@230VAC								
	EOFI	100%								
	Rated input voltage(VAC)	220-240V								
	Range of input voltage(VAC)	198-264VAC								
	Range of input voltage(VDC)	176-280VDC								
	Frequency(Hz)	0/50/60 Hz								
	Displacement Factor	≥0.9@full load, 230Vac								
	Power Factor	>0.95@full load,230Vac								
Input	Input Current max	0.27A max								
	Start-up time(AC mode)	< 0.8S								
	Start-up time(DC mode)	< 0.6S								
	Switch over time(AC/DC mode)	< 0.6S								
	Standby Power	≤0.3W, @220Vac								
	Network Standby Power	≤0.3W,@220Vac								
	THD (Typ.)	<10%@full load,230Vac								
	Dimming	YES								
	Dimming mode	DALI-2 (IEC 62386-101,102,207,251,252,253) &Push Dimming (Corridor Function)								
Dimming	Dimming depth	7mA@150-700mA 1%@ 750-1050mA								
	Dimming current range	1~100%								
	Dimming method	1%-12.5% @PWM dimming, 12.5%-100% @AM dimming								
	Over Load Protection	103-120%								
	Over Load Frotection	YES/latch off								
Protection	Over Voltage Protection	60VDC YES/latch off								
	Short circuit Protection	YES/latch off								
	Over Temperature Protection	YES/Auto Resume								
capability	Surge capability (L-N)	1KV								
	Surge capability (L/N-Ground)	2KV								
			-20°C~+40°C@1000-1050mA							
Environment	Operating Temperature	-20°C~+45°C@150-950mA								
	Humidity	20%-90%RH								

Stock code: 002922

2/8



	Tc	85℃		
	Storage Temperature	-40°C~+80°C		
	Life time	> 50000h,@TC=80℃		
	Noise	<25dB(A)@20cm		
Surface	Dimension	98 x 43 x 22 mm (With side caps) : 132 X43X22mm		
Surrace	material	PC		
Standards	EN 61347-1,EN 61347-2-13; EN IEC	55015,EN IEC 61000-3-2,EN 61000-3-3 ;EN 61547; AS/NZS 61347.1,AS		
Stariuarus	61347.2.13 ;IEC 61347-1,IEC 61347-	2-13; GB 19510.1,GB 19510.14, GB/T 17743,GB 17625.1		
DALI	EN 62386-101 (DALI-2) EN 62386-102 (DALI-2) EN 62386-207 (DALI-2,including part251,252,253)			
Others	ErP	EU 2019/2020		
Otners	RoHS	RoHS (2011/65/EU) (EU)2015/863		
Note	1.All parameters not specially mentioned are measured at 230VAC input, full load and 25°C of ambient temperature. 2.Ripple & Noise are measured at 20MHz of bandwidth by using a 300mm twisted pair-wire terminated with a 0.1uF & 47 uF parallel capacitor. 3.The DC input for this product is only used for emergency lighting and applies to functional and safety requirements, EMC is not considered. 4.DALI protocol comprises 16 groups and 64 addresses.Up to 32 drivers can perform the PUSH dimming at the same time when utilizing one push button. 5.Suitable for emergency lighting systems according to EN50172. 6.Switch and dimmer are not recommended to connect between this product output and luminaries.			

Parameter

Number	Output				Switch position			
	Current (mA)	Voltage (VDC)	Voltage No load (VDC)	Power (W)	1	2	3	4
1	150mA	2.5-49VDC		7.35W				
2	200mA			9.8W	ON			
3	250mA			12.25W		ON		
4	300mA			14.7W	ON	ON		
5	350mA			17.15W			ON	
6	400mA			19.6W	ON		ON	
7	500mA		60VDC	24.5W		ON	ON	
8	600mA			29.4W	ON	ON	ON	
9	700mA			34.3W				ON
10	750mA	2.5-48VDC 2.5-45VDC		36W	ON			ON
11	800mA			36W		ON		ON
12	850mA			38.25W	ON	ON		ON
13	900mA			40.5W			ON	ON

Stock code: 002922 3 / 8

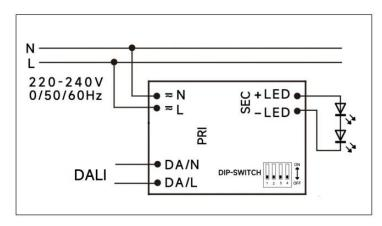
Article information 2023/ 10/14 lighting.eaglerise.com DZ-YF3-02-09A REV: B



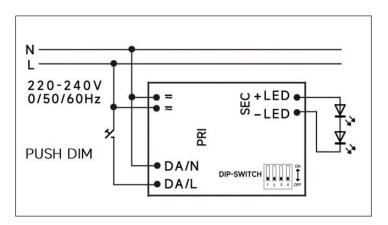
14	950mA	2.5-42VDC	39.9W	ON		ON	ON
15	1000mA	2.5 ⁻⁴ 2VDC	42W		ON	ON	ON
*16	1050mA	2.5-40VDC	42W	ON	ON	ON	ON

^{*} Factory default

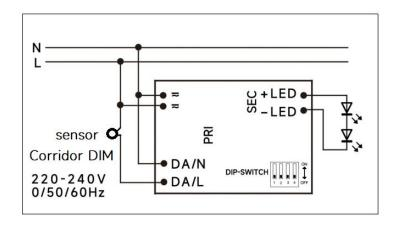
Wiring diagram



DALI dimming application



PushDIM dimming application

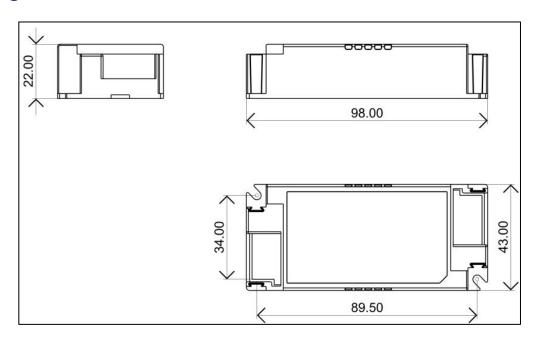


Corridor DIM dimming application

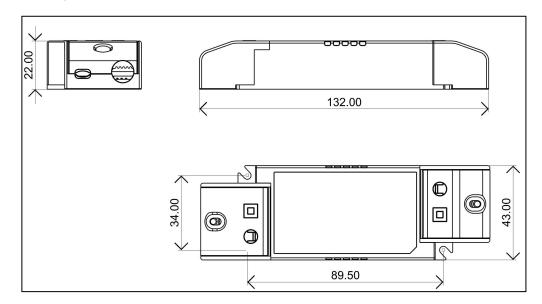
4/8 Stock code: 002922 Article information 2023/ 10/14 REV: B DZ-YF3-02-09A



♦ 2D diagram



With side caps



♦ Wiring & Connections

Specification item		Value (Unit)
	Input wire cross-section	0.51.5 mm²
Input	Input wire gauge.	1620 AWG
	Input wire strip length	79mm
	Output wire cross-section	0.51.5 mm²
Output	Output wire gauge.	1620 AWG
	Output wire strip length	79mm

Stock code: 002922 5/8



♦ Push dimming operation

Action	Action duration	Function				
Short push	<0.5s	Turn on/off				
Short push	<0.5s	LED on: Save current brightness level				
twice	<0.55	LED off: Delete saved level and turn on at 100% brightness				
Short push five	~7 ₋	Ouit Consider reads				
times <3s		Quit Corridor mode				
Long push	0.5-14s	Dimming up or down				
Long push	15s-2mins	Sync all LEDs to be 100% brightness				
		Enter Corridor mode - LED keep 100% brightness for 2mins.				
Long push	>2mins	Then brightness will turn to be 10% within 32s if no action during 2mins				
		100% brightness.				

Note:

1. The factory default brightness is at 100%.

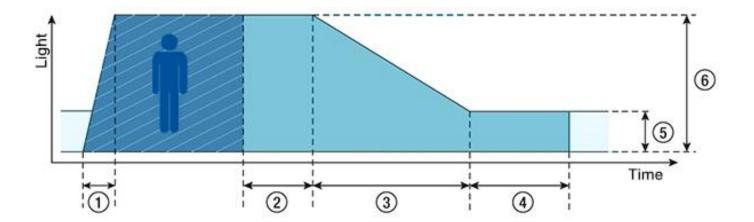
2.Up to 30 drivers can perform the PUSH dimming at the same time when utilizing one common push button

3. The maximum length of the cable from the push button to the last driver is 200 meters.

Stock code: 002922 6/8



◆ Corridor mode

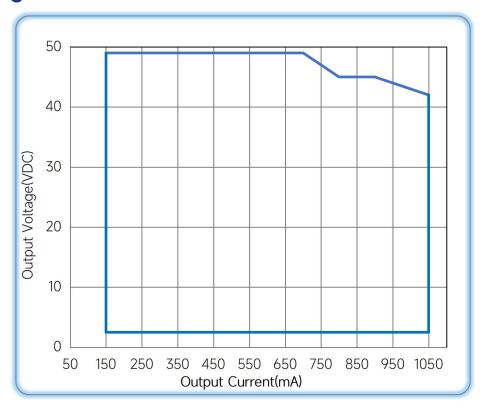


- ◆ ①Fade-in time(0.5s): the time that starts as soon as the presence of a person is detected. During the fade-in time the luminous intensity is faded up to the presence value.
- ②Run-on time(120s): the time that starts as soon as the presence of a person is no longer detected. If the presence of a person is detected again during the run-on time the run-on time is restarted from zero. If no presence is detected during the run-on time the fade time is started as soon as the run-on time expires.
- ◆ ③Fade time(32s): the time during which the luminous intensity is faded from the presence value to the absence value.
- **(Switch-off delay (Never Off):** the time during which the absence value is held before the lighting is switched off. Depending on the profile selected the switch-off delay may have different values or may not be defined.
- ◆ ⑤Absence value(default: 10 %): the luminous intensity when there is no person present.
- ©Presence value (default: 100 %): the luminous intensity when persons are present.

Stock code: 002922 7/8



◆ Operating window



Operating Window 100%

Minimum dimming current

♦ Revision Updates

ITEM	BEFORE	AFTER	VERSION	DATE
Initial			А	2023/06/30
Specification		Update	В	2023/10/14

Remark: The final interpretation of the contents of the specification belongs to Eaglerise Electric & Electronic (China) Co., Ltd.

Tel: +86-0757-86256822, +86-0757-86256831

E-mail: sales@eaglerise.com

Website: https://lighting.eaglerise.com





EAGLERISE

Manual

8/8

Stock code: 002922

Article information 2023/ 10/14 REV: B lighting.eaglerise.com DZ-YF3-02-09A