

35W DALI + PUSH+NFC Dimming power supply



Features

- Class I, Non-Isolated design, built-in
- Input Voltage 220-240VAC
- Protections: SCP/OLP/OVP/OTP
- Power Factor: >0.95
- Efficiency : 90%
- Adjustable Output Current with NFC
- Support DALI-2, Push Dimming
- DALI maintainace(Part 251,252,253)
- 5 years warranty

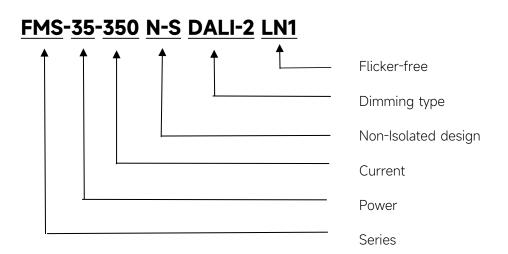
Applications

Linear light

Description

FMS-35-350 N-S DALI-2 LN1 is a 35W constant current LED driver that operates from 198-264Vac input with 80 to 350mA output current and a forward voltage range from 50 to 220Vdc. The output current is adjustable by NFC. With it's compact dimensions from 280 x 30 x 16 mm it is easy to integrate in linear light products. To ensure trouble-free operation, protection is provided against output short circuit and over Load.

Model code





Specification

	Constant Current	80-350mA		
	Voltage Range	50-220VDC		
	Unload voltage Max.	<250V RMS		
Output	Current Accuracy	±5%		
Culput	Output HF current ripple(≥1KHz)	±15%		
	Output LF current ripple(<120Hz)	±3%		
	SVM	≤0.4@Full Load		
	Pst	≤1@Full Load		
	Efficiency(Typ.)	90%		
	Rated input voltage	220-240VAC		
	Range of input voltage	198-264VAC		
	Range input voltage(DC)	198-280VDC		
	Frequency(Hz)	0/50/60 Hz		
	Displacement factor	>0.95		
locut	Power Factor(Typ.)	>0.95		
Input	Input Current	0.23A max.		
	Start-up time	< 0.7S		
	No Load Power	≤0.5W		
	Standby Power	≤0.5W		
	Network standby power	≤0.5W		
	THD (Typ.)	10%		
	Dimming	YES		
Dimming	Dimming mode	DALI-2 (IEC 62386-101,102,207,251,252,253) & Push Dimming (Corridor Function)		
	Dimming depth	1%		
	Dimming current range	1 ~100%		
	Ourse Land Dreate atting	103-120%		
	Over Load Protection	YES/Latch off		
D		<250V		
Protection	Over Voltage Protection	YES/Latch off		
	Short circuit Protection	YES/Latch off		
	Over Temperature Protection	YES/Auto Resume		
	Operating Temperature	-25°C~+60°C		
	Humidity	20%-90%RH		
Environment	Тс	80°C		
	Storage Temperature	-25°C~+60°C		
	Lifetime	>50000h,@Tc=75°C		



Surface	Dimension	280 x 30 x 16(LXWXH)mm		
standards	EN 61347-1; EN61347-2-13; EN62384; EN55015; EN61000-3-2 ; EN61000-3-3; EN 61547;			
Othors	ErP	EU 2019/2020		
Others	RoHS	RoHS (2011/65/EU) (EU)2015/863		
DALI performance	EN 62386-101 (DALI-2) EN 62386-102 (DALI-2) EN 62386-207 (DALI-2,including part251,252,253)			
Note	 1.All parameters NOT specially mentioned are measured at 230VAC input, full load and 25°C of ambient temperature. 2.Ripple & Noise are measured at 20MHz of bandwidth by using a 300mm twisted pair-wire terminated with a 0.1uF & 47 uF parallel capacitor. 3.The DC input for this product is only used for emergency lighting and applies to functional and safety requirements, EMC is not considered. 			

Parameter

	Output				
Number	Current (mA)	Voltage (VDC)	Voltage No load (VDC)	Power (W)	
*1	80mA	50-220VDC	250	17.6	
2					
3	159mA	50-220VDC	250	34.98	
4					
5	350mA	50-100VDC	250	35	

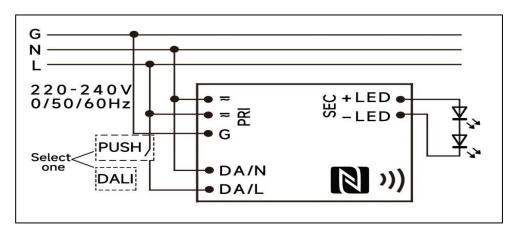
* Factory default

Circuit Breaker

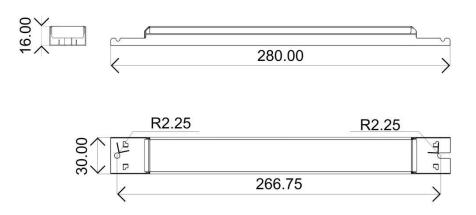
I ^{peak}	Twidth	B10	B16	B20	C10	C16	C20
27.6A	168µ s	17pcs	28pcs	35pcs	29pcs	47pcs	59pcs



Wiring diagram



♦ 2D diagram



Wiring & Connections

	Specification item	Value (Unit)
Input	Input wire cross-section	0.51.5 mm2
	Input wire gauge.	1620 AWG
	Input wire strip length	79mm
Output	Output wire cross-section	0.51.5 mm2
	Output wire gauge.	1620 AWG
	Output wire strip length	79mm



Curve for FMS-35-350 N-S DALI-2 LN1, Io=350mA

Lifetime vs. Temperature Curve

Efficiency vs. Load

91.00

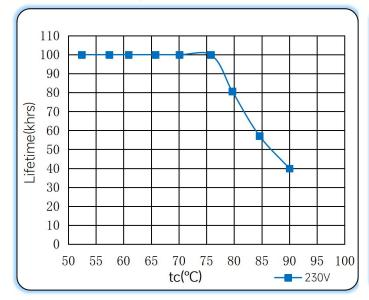
90.00

89.00

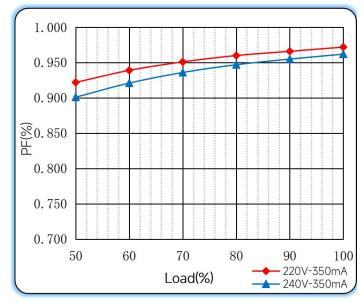
86.00

85.00

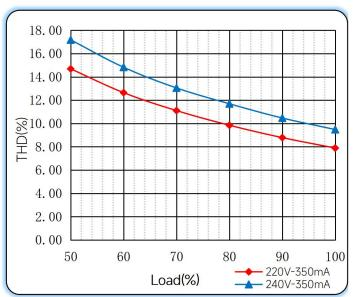
50



Power Factor Characteristics



THD vs. Load



70

Load(%)

80

90

220V-350mA

240V-350mA

100

60



Push dimming operation

Action	Action duration	Function			
Short push	<0.5s	Turn on/off			
Short push	×0 F-	LED on: Save current brightness level			
twice	<0.5s	LED off: Delete saved level and turn on at 100% brightness			
Short push five	.7.				
<3s times		Quit Corridor mode			
Long push	0.5-14s	Dimming up or down			
Long push	15s-2mins	Sync all LEDs to be 100% brightness			
		Enter Corridor mode - LED keep 100% brightness for 2mins.			
Long push	>2mins	Then brightness will turn to be 10% within 32s if no action during 2mins			
		100% brightness.			

Note:

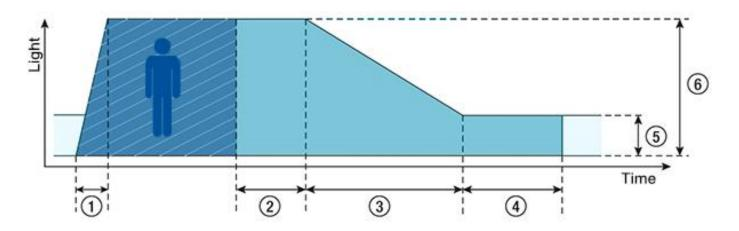
1. The factory default brightness is at 100%.

2.Up to 30 drivers can perform the PUSH dimming at the same time when utilizing one common push button

3. The maximum length of the cable from the push button to the last driver is 200 meters.



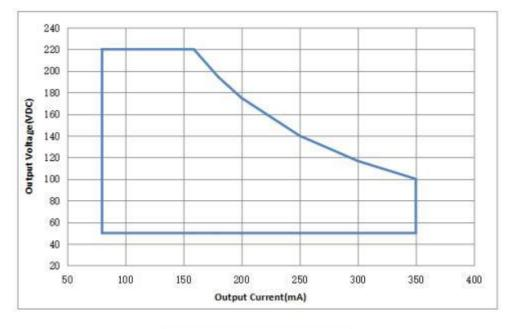
Corridor mode



- ①Fade-in time(0.5s): the time that starts as soon as the presence of a person is detected. During the fade-in time the luminous intensity is faded up to the presence value.
- ②Run-on time(120s): the time that starts as soon as the presence of a person is no longer detected. If the presence of a person is detected again during the run-on time the run-on time is restarted from zero. If no presence is detected during the run-on time the fade time is started as soon as the run-on time expires.
- ③Fade time(32s): the time during which the luminous intensity is faded from the presence value to the absence value.
- **④Switch-off delay (Never Off):** the time during which the absence value is held before the lighting is switched off. Depending on the profile selected the switch-off delay may have different values or may not be defined.
- **SAbsence value(default: 10 %):** the luminous intensity when there is no person present.
- **OPresence value (default: 100 %):** the luminous intensity when persons are present.



Operating window



— Operating window 100%

Revision Updates

ITEM	BEFORE	AFTER	VERSION	DATE
Initial			А	2022/09/09
Тс	85°C	80°C		2022/11/09
Circuit Breaker and Curve		Added		
SVM	≤0.15@Full Load	≤0.4@full load	В	
Pst	≤0.15@Full Load	≤1@Full Load		
update software			С	2024/01/22

Tel: +86-0757-86256822, +86-0757-86256831 E-mail: sales@eaglerise.com Website : <u>https://lighting.eaglerise.com</u>



EAGLERISE

Manual

lighting.eaglerise.com