

75W DALI + PUSH+NFC Dimming power supply



Features

- Class I, Non-Isolated design, Built-in
- Input Voltage 220-240VAC
- Protections: SCP/OLP/OVP/OTP
- Power Factor : 0.95
- Efficiency : 92%
- Adjustable Output Current with NFC
- Support DALI-2,Push Dimming
- DALI maintainace(Part 251,252,253)
- Constant Lumen Output (CLO)
- 5 years warranty

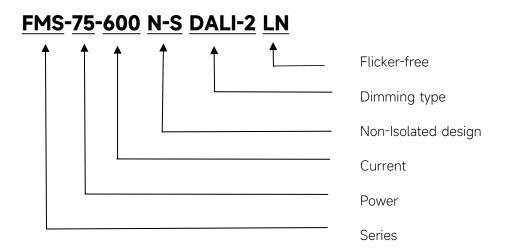
Applications

• Linear light

Description

FMS-75-600 N-S DALI-2 LN is a 75W constant current LED driver that operates from 198-264Vac input with 120 to 600mA output current and a forward voltage range from 50 to 220Vdc. The output current is adjustable by NFC. With it's compact dimensions from 280 x 30 x 21 mm. It is easy to integrate in linear light products. To ensure trouble-free operation, protection is provided against output short circuit and over Load.

Model code





Specification

	Constant Current	120-600mA	
	Voltage Range	50-220VDC	
	Unload voltage Max.	<250V RMS	
Output	Current Accuracy	±5%	
Output	Output HF current ripple(≥1KHz)	±15%	
	Output LF current ripple(<120Hz)	±3%	
	SVM	≤0.01@Full Load	
	P _{st}	≤0.05@Full Load	
	Efficiency(Typ.)	92%@Full Load,230V	
	Rated input voltage	220-240VAC	
	Range of input voltage	198-264VAC	
	Rated input voltage(DC)	198-280VDC	
	Frequency(Hz)	0/50/60 Hz	
	Displacement factor	≥0.9	
1	Power Factor	>0.95@Full Load,230V	
Input	Input Current	0.46A max.	
	Start-up time	<0.7S	
	No Load Power	≤0.5W	
	Standby Power	≤0.5W	
	Network standby power	<0.5W	
	THD (Typ.)	10%@Full Load,230V	
	Dimming	YES	
Dimming	Dimming mode	DALI-2 (IEC 62386-101,102,207,251,252,253) & Push Dimming (Corridor Function)	
	Dimming depth	1%	
	Dimming current range	1 ~100%	
		103-120%	
	Over Load Protection	YES/Latch off	
D :		<250V RMS	
Protection	Over Voltage Protection	YES/Latch off	
	Short circuit Protection	YES/Latch off	
	Over Temperature Protection	YES/Auto Resume	
	Operating Temperature	-25°C~+60°C	
	Humidity	20%-90%RH	
Environment	Тс	85°C	
	Storage Temperature	-25°C~+60°C	
	Lifetime	>50000h,@Tc=80°C	



Surface	Dimension	280 x 30 x 21(LXWXH)mm				
Standards	EN61347-2- 13;EN61347- 1, EN61347-2- 13, EN62384;EN55015, EN61000-3-2, EN61000-3-3, EN61547					
	ErP	EU 2019/2020				
Others	RoHS	RoHS (2011/65/EU) (EU)2015/863				
DALI performance	EN 62386-101 (DALI-2) EN 62386-102 (DALI-2) EN 62386-207 (DALI-2,including part251,252,253)					
Note	 1.All parameters NOT specially mentioned are measured at 230VAC input, full load and 25°C of ambient temperature. 2.Ripple & Noise are measured at 20MHz of bandwidth by using a 300mm twisted pair-wire terminated with a 0.1uF & 47 uF parallel capacitor. 3.The DC input for this product is only used for emergency lighting and applies to functional and safety requirements, EMC is not considered. 4.Switch and dimmer are not recommended to connect between this product output and luminaries. 					

Parameter

	Output					
Number	Current (mA)	Voltage (VDC)	Voltage No load (VDC)	Power (W)		
*1	120mA	50-220VDC	250	26.4		
2						
3	340mA	50-220VDC	250	74.8		
4						
5	600mA	50-125VDC	250	75		

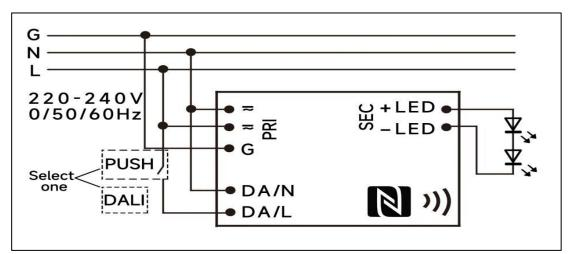
* Factory default

Circuit Breaker

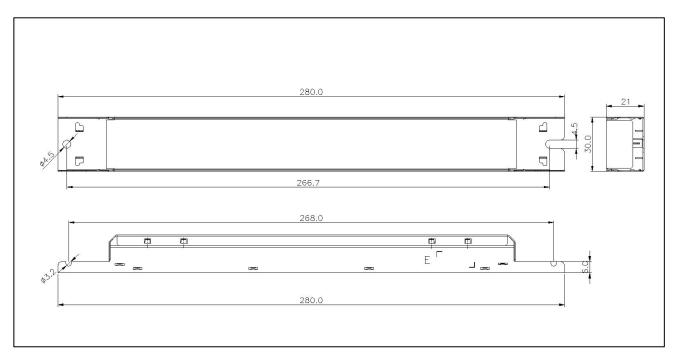
I ^{peak}		Twidth	B10	B16	B20	C10	C16	C20
27.1/	۹	266µ s	11pcs	17pcs	22pcs	17pcs	27pcs	34pcs



Wiring diagram



♦ 2D diagram



Wiring & Connections

	Specification item	Value (Unit)
	Input wire cross-section	0.51.5 mm ²
Input	Input wire gauge.	1620 AWG
	Input wire strip length	79mm
Output Output wire cross-section		0.51.5 mm ²

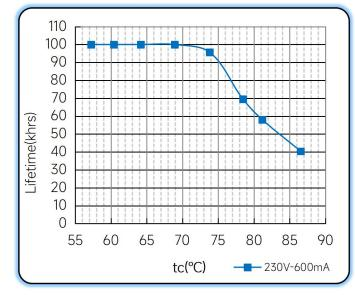


Output wire gauge.	1620 AWG
Output wire strip length	79mm

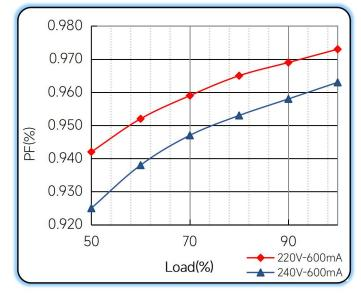


Curve for FMS-75-600 N-S DALI-2 LN, Io=600mA

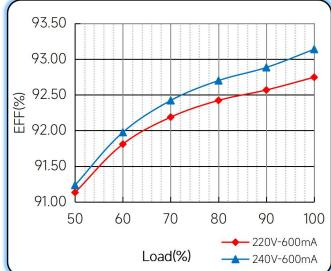
Lifetime vs. Temperature Curve



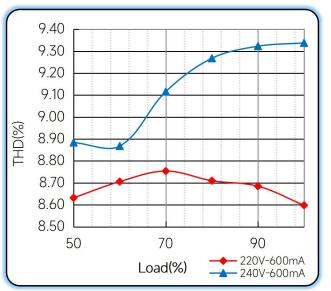
Power Factor Characteristics



Efficiency vs. Load



THD vs. Load





Push dimming operation

Action	Action duration	Function		
Short push	<0.5s	Turn on/off		
Short push	×0 F-	LED on: Save current brightness level		
twice	<0.5s	_ED off: Delete saved level and turn on at 100% brightness		
Short push five	.7.			
times	<3s	Quit Corridor mode		
Long push	0.5-14s	Dimming up or down		
Long push	15s-2mins	Sync all LEDs to be 100% brightness		
		Enter Corridor mode - LED keep 100% brightness for 2mins.		
Long push	>2mins	Then brightness will turn to be 10% within 32s if no action during 2mins		
		100% brightness.		

Note:

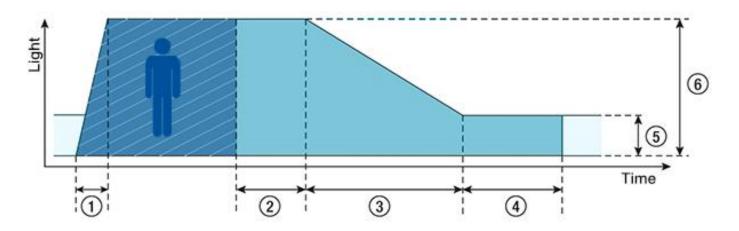
1. The factory default brightness is at 100%.

2.Up to 30 drivers can perform the PUSH dimming at the same time when utilizing one common push button

3. The maximum length of the cable from the push button to the last driver is 200 meters.



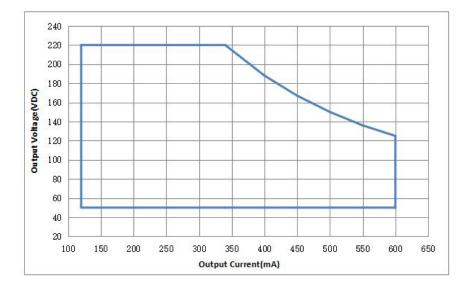
Corridor mode



- ①Fade-in time(0.5s): the time that starts as soon as the presence of a person is detected. During the fade-in time the luminous intensity is faded up to the presence value.
- ②Run-on time(120s): the time that starts as soon as the presence of a person is no longer detected. If the presence of a person is detected again during the run-on time the run-on time is restarted from zero. If no presence is detected during the run-on time the fade time is started as soon as the run-on time expires.
- ③Fade time(32s): the time during which the luminous intensity is faded from the presence value to the absence value.
- **④Switch-off delay (Never Off):** the time during which the absence value is held before the lighting is switched off. Depending on the profile selected the switch-off delay may have different values or may not be defined.
- **SAbsence value(default: 10 %):** the luminous intensity when there is no person present.
- **OPresence value (default: 100 %):** the luminous intensity when persons are present.



Operating window



— Operating window 100%

Revision Updates

ITEM	BEFORE	AFTER	VERSION	DATE
Initial			А	2022/05/15
Start-up time	0.5S	0.7S	В	2022/08/12
update software			С	2024/01/22

Tel: +86-0757-86256822, +86-0757-86256831 E-mail: sales@eaglerise.com Website : <u>https://lighting.eaglerise.com</u>





Manual

EAGLERISE

Stock code : 002922 Article information 2024/ 01/22

lighting.eaglerise.com